

Chi basin

580mm

Stylishly designed to complement the Chi bath, the Chi basin is the perfect companion. Handcrafted to create the ultimate sanctuary in the bathroom for a truly sensual experience.

COLOUR PALETTE



apaiser MARBLE

apaiserMARBLE® is a luxurious, performative, non-porous marble material, derived from reclaimed marble, enriched with the purity of Australian minerals. Offering enhanced performance, achieved through the integration of the most advanced materials, apaiserMARBLE is shaped and perfected by our master craftsmen.

We at apaiser are committed to manufacturing bathware, which is respectful of the environment. In all phases of our process, we strive to produce a product with consistently low environmental impact.

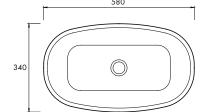
apaiser CARE

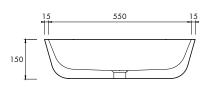
A dedicated support platform comprising apaiser's in-house design and engineering professionals, provides superior service quality and peace of mind to all our project customers and retail installations. apaiserCARE® oversees design to delivery, installation and training.

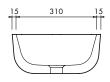
DIMENSIONS

580mm x 340mm x 150mm Approx weight: 16kg (35lb)









Colours are indicative and for reference purposes only. Due to the hand finished nature of our products, dimensional tolerances are applicable. All products to include apaiser waste





Eclipse basin

600mm

An homage to cockle shells laying on the beach, the Eclipse basin is designed to accompany the Eclipse bath. Tactile and soft, offering a deep and tranquil sense of luxury.

COLOUR PALETTE



apaiser MARBLE

apaiserMARBLE® is a luxurious, performative, non-porous marble material, derived from reclaimed marble, enriched with the purity of Australian minerals. Offering enhanced performance, achieved through the integration of the most advanced materials, apaiserMARBLE is shaped and perfected by our master craftsmen.

We at apaiser are committed to manufacturing bathware, which is respectful of the environment. In all phases of our process, we strive to produce a product with consistently low environmental impact.

apaiser CARE

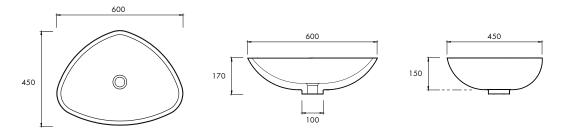
A dedicated support platform comprising apaiser's in-house design and engineering professionals, provides superior service quality and peace of mind to all our project customers and retail installations. apaiserCARE® oversees design to delivery, installation and training.

DIMENSIONS

600mm x 450mm x 170mm Approx weight: 15kg (33lb)



Product code 6249



Colours are indicative and for reference purposes only. Due to the hand finished nature of our products, dimensional tolerances are applicable. All products to include apaiser waste





TIMELESS

Emerald basin

600mm

Transform the bathroom into an elegant, indulgent bathing space. Perfectly designed to accompany the Emerald bath with its classic and timeless lines, as a contemporary version of a Victorian classic.

COLOUR PALETTE



apaiser MARBLE

apaiserMARBLE® is a luxurious, performative, non-porous marble material, derived from reclaimed marble, enriched with the purity of Australian minerals. Offering enhanced performance, achieved through the integration of the most advanced materials, apaiserMARBLE is shaped and perfected by our master craftsmen.

We at apaiser are committed to manufacturing bathware, which is respectful of the environment. In all phases of our process, we strive to produce a product with consistently low environmental impact.

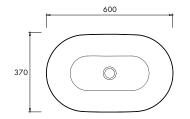
apaiser CARE

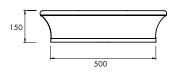
A dedicated support platform comprising apaiser's in-house design and engineering professionals, provides superior service quality and peace of mind to all our project customers and retail installations. apaiserCARE® oversees design to delivery, installation and training.

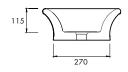
DIMENSIONS

600mm x 370mm x 150mm Approx weight: 20kg (44lb)









Colours are indicative and for reference purposes only. Due to the hand finished nature of our products, dimensional tolerances are applicable. All products to include apaiser waste





Lotus basin

530mm

Featuring soft lines and a deeply organic shape reminiscent of the petals of a lotus flower, the Lotus basin is designed to complement the Lotus bath. Create the ultimate cocoon-like experience.

COLOUR PALETTE



apaiser MARBLE

apaiserMARBLE® is a luxurious, performative, non-porous marble material, derived from reclaimed marble, enriched with the purity of Australian minerals. Offering enhanced performance, achieved through the integration of the most advanced materials, apaiserMARBLE is shaped and perfected by our master craftsmen.

We at apaiser are committed to manufacturing bathware, which is respectful of the environment. In all phases of our process, we strive to produce a product with consistently low environmental impact.

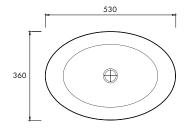
apaiser CARE

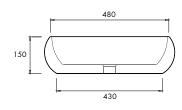
A dedicated support platform comprising apaiser's in-house design and engineering professionals, provides superior service quality and peace of mind to all our project customers and retail installations. apaiserCARE® oversees design to delivery, installation and training.

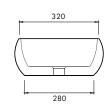
DIMENSIONS

530mm \times 360mm \times 150mm Approx weight: 19kg (411b)









Colours are indicative and for reference purposes only. Due to the hand finished nature of our products, dimensional tolerances are applicable. All products to include apaiser waste





Lunar Globe basin

450mm

Taking its inspiration from the moon and planet systems, this basin features a perfectly circular shape and soft sculptured look for a divine bathroom experience.

COLOUR PALETTE



apaiser MARBLE

apaiserMARBLE® is a luxurious, performative, non-porous marble material, derived from reclaimed marble, enriched with the purity of Australian minerals. Offering enhanced performance, achieved through the integration of the most advanced materials, apaiserMARBLE is shaped and perfected by our master craftsmen.

We at apaiser are committed to manufacturing bathware, which is respectful of the environment. In all phases of our process, we strive to produce a product with consistently low environmental impact.

apaiser CARE

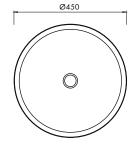
A dedicated support platform comprising apaiser's in-house design and engineering professionals, provides superior service quality and peace of mind to all our project customers and retail installations. apaiserCARE® oversees design to delivery, installation and training.

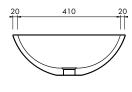
DIMENSIONS

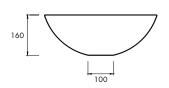
Ø450mm x 160mm high Approx weight: 11 kg (24lb)



Product code 6083







Colours are indicative and for reference purposes only. Due to the hand finished nature of our products, dimensional tolerances are applicable. All products to include apaiser waste





Oman basin

500mm

The Oman basin is designed as a companion to the Oman bath. Perfectly expressed with a free-flowing and sensual shape, with its form inspired by the stunning landscapes of the Gulf of Oman.

COLOUR PALETTE



apaiser MARBLE

apaiserMARBLE® is a luxurious, performative, non-porous marble material, derived from reclaimed marble, enriched with the purity of Australian minerals. Offering enhanced performance, achieved through the integration of the most advanced materials, apaiserMARBLE is shaped and perfected by our master craftsmen.

We at apaiser are committed to manufacturing bathware, which is respectful of the environment. In all phases of our process, we strive to produce a product with consistently low environmental impact.

apaiser CARE

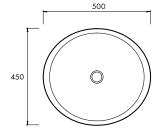
A dedicated support platform comprising apaiser's in-house design and engineering professionals, provides superior service quality and peace of mind to all our project customers and retail installations. apaiserCARE® oversees design to delivery, installation and training.

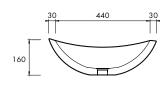
DIMENSIONS

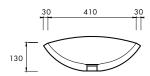
500mm x 450mm x 160mm Approx weight: 19kg (41lb)



Product code 6045







Colours are indicative and for reference purposes only. Due to the hand finished nature of our products, dimensional tolerances are applicable. All products to include apaiser waste





COLLABORATIONS - WOHAbeing

Sampan single basin

750mm

Like any diminution of a larger form, the Sampan semi recessed basin offers all the attributes of the original in a versatile and compact solution. With clever details and a presence that commands attention in defiance of its petite form, the basin is an architectural masterpiece.

COLOUR PALETTE









Luxe

Diamond Starry White Night

Grev

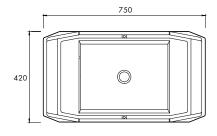
apaiser MARBLE

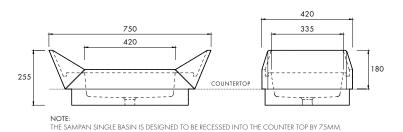
apaiserMARBLE® is a luxurious, performative, non-porous marble material, derived from reclaimed marble, enriched with the purity of Australian minerals. Offering enhanced performance, achieved through the integration of the most advanced materials, apaiserMARBLE is shaped and perfected by our master craftsmen.

We at apaiser are committed to manufacturing bathware, which is respectful of the environment. In all phases of our process, we strive to produce a product with consistently low environmental impact.

apaiser CARE

A dedicated support platform comprising apaiser's in-house design and engineering professionals, provides superior service quality and peace of mind to all our project customers and retail installations. apaiserCARE® oversees design to delivery, installation





DIMENSIONS

750mm x 420mm x 255mm Approx weight: 45kg (99lb)





6262 Product code

Colours are indicative and for reference purposes only. Due to the hand finished nature of our products, dimensional tolerances are applicable. All products to include apaiser waste





Seascapes Sanctum basin

530mm

Draw the outside in with the Seascapes Sanctum basin, which mimics the sensual curves of the Seascapes bath. As the perfect ensemble, this basin offers soothing respite with a compact form.

COLOUR PALETTE



apaiser MARBLE

apaiserMARBLE® is a luxurious, performative, non-porous marble material, derived from reclaimed marble, enriched with the purity of Australian minerals. Offering enhanced performance, achieved through the integration of the most advanced materials, apaiserMARBLE is shaped and perfected by our master craftsmen.

We at apaiser are committed to manufacturing bathware, which is respectful of the environment. In all phases of our process, we strive to produce a product with consistently low environmental impact.

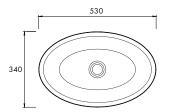
apaiser CARE

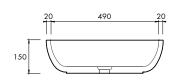
A dedicated support platform comprising apaiser's in-house design and engineering professionals, provides superior service quality and peace of mind to all our project customers and retail installations. apaiserCARE® oversees design to delivery, installation and training.

DIMENSIONS

530mm x 340mm x 150mm Approx weight: 18kg (40lb)









Colours are indicative and for reference purposes only. Due to the hand finished nature of our products, dimensional tolerances are applicable. All products to include apaiser waste





Sublime basin

600mm

Beautifully handcrafted with a highly tailored approach, designed to complement the Sublime bath. Its contemporary and clean lines, offer a statement in the bathroom.

COLOUR PALETTE



apaiser MARBLE

apaiserMARBLE® is a luxurious, performative, non-porous marble material, derived from reclaimed marble, enriched with the purity of Australian minerals. Offering enhanced performance, achieved through the integration of the most advanced materials, apaiserMARBLE is shaped and perfected by our master craftsmen.

We at apaiser are committed to manufacturing bathware, which is respectful of the environment. In all phases of our process, we strive to produce a product with consistently low environmental impact.

apaiser CARE

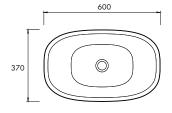
A dedicated support platform comprising apaiser's in-house design and engineering professionals, provides superior service quality and peace of mind to all our project customers and retail installations. apaiserCARE® oversees design to delivery, installation and training.

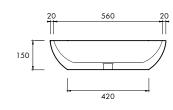
DIMENSIONS

600mm x 370mm x 150mm Approx weight: 17kg (37lb)



Product code 6068







Colours are indicative and for reference purposes only. Due to the hand finished nature of our products, dimensional tolerances are applicable. All products to include apaiser waste





COLLABORATIONS - Kelly Hoppen MBE

Serenity basin

615mm

The Serenity basin is designed as the ideal accompaniment to the oval and round Serenity baths. The soft petal-shaped form adds an organic, sensual aesthetic to bathroom design, while conveying an almost theatrical presence.

COLOUR PALETTE







linen



Charcoal

Taupe

Polar White

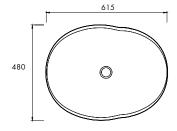
apaiser MARBLE

apaiserMARBLE® is a luxurious, performative, non-porous marble material, derived from reclaimed marble, enriched with the purity of Australian minerals. Offering enhanced performance, achieved through the integration of the most advanced materials, apaiserMARBLE is shaped and perfected by our master craftsmen.

We at apaiser are committed to manufacturing bathware, which is respectful of the environment. In all phases of our process, we strive to produce a product with consistently low environmental impact.

apaiser CARE

A dedicated support platform comprising apaiser's in-house design and engineering professionals, provides superior service quality and peace of mind to all our project customers and retail installations. apaiserCARE® oversees design to delivery, installation





DIMENSIONS

615mm x 480mm x 195mm Approx weight: 17kg (37lb)





Product code 6058

Colours are indicative and for reference purposes only. Due to the hand finished nature of our products, dimensional tolerances are applicable. All products to include apaiser waste





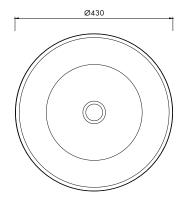
Zen basin

430mm

Designed to accompany the Zen Round or Oval Bath range, the Zen basin celebrates the inherent beauty of hard and soft seamless lines working in unison. Inviting you to focus on the total togetherness of body and mind.

COLOUR PALETTE





apaiser MARBLE

apaiserMARBLE® is a luxurious, performative, non-porous marble material, derived from reclaimed marble, enriched with the purity of Australian minerals. Offering enhanced performance, achieved through the integration of the most advanced materials, apaiserMARBLE is shaped and perfected by our master craftsmen.

We at apaiser are committed to manufacturing bathware, which is respectful of the environment. In all phases of our process, we strive to produce a product with consistently low environmental impact.

apaiser CARE

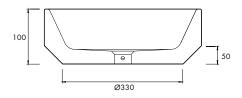
A dedicated support platform comprising apaiser's in-house design and engineering professionals, provides superior service quality and peace of mind to all our project customers and retail installations. apaiserCARE® oversees design to delivery, installation and training.

DIMENSIONS

Ø430mm x 150mm high Approx weight: 24kg (52lb) Overflow option available.



Product code 6202



Colours are indicative and for reference purposes only. Due to the hand finished nature of our products, dimensional tolerances are applicable. All products to include apaiser waste

